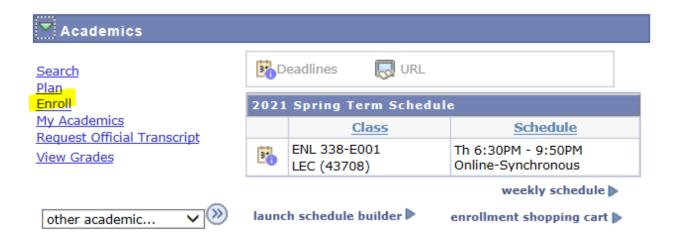
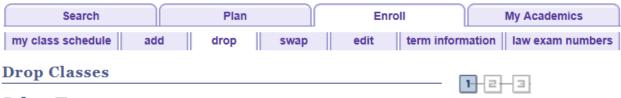
## Navigate to: **Self Service > Student Center**.

On the **Student Center** page in the **Academics** section, click the **Enroll** link.



Select the **drop** sub tab and click next to the term in which you would like to drop the class.



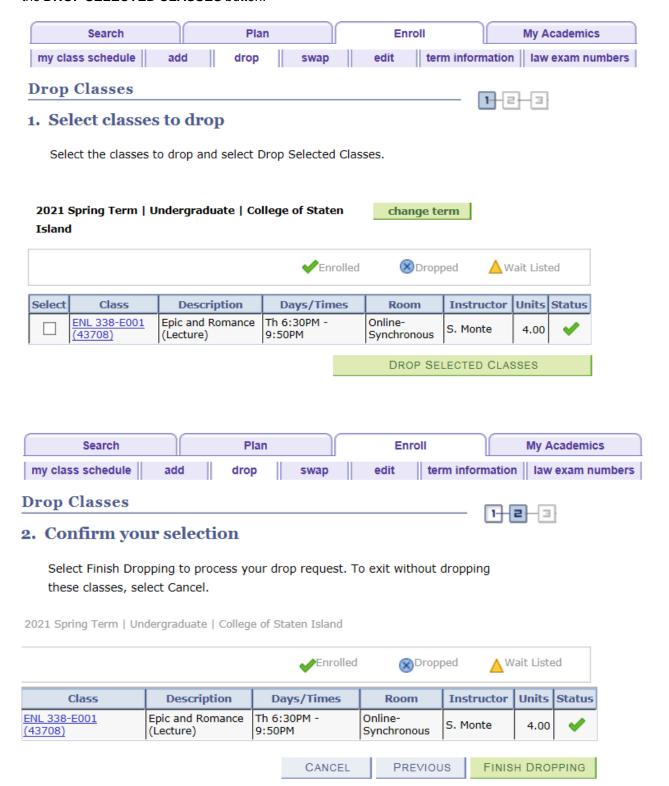
## **Select Term**

Select a term then select Continue.			
	Term	Career	Institution
0	2020 Fall Term	Graduate	School of Professional Studies
0	2020 Fall Term	Undergraduate	College of Staten Island
0	2021 Spring Term	Undergraduate	College of Staten Island
0	2021 Summer Term	Undergraduate	College of Staten Island

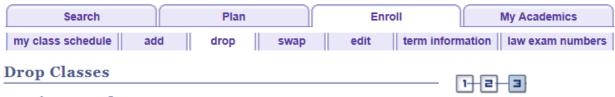
CONTINUE

Click the **CONTINUE** button.

In the **Select** column, click the checkbox next to each class to be dropped. Click the **DROP SELECTED CLASSES** button.



Click the **FINISH DROPPING** button to drop the selected classes.



## 3. View results

View the results of your enrollment request. Select Fix Errors to make changes to your request.

2021 Spring Term | Undergraduate | College of Staten Island

